SW-71A(C/D3/E/F/H) Chainguard Bracket

 Material: ED Steel
 SW-71A/E/F: fit inner BB ø35mm / outer BB ø40~45mm / BC 1.37" x 24 T.P.I. SW-71C: fit ø35mm BB only.





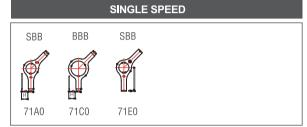









BRACKET & CHAINCOVER SYNOPSIS



MODEL NUMBER	Available bracket	
SW-CG-131	71A0	
SW-768	71C0,71E0	
SW-771		
SW-772	7440 7400	
SW-773	71A0, 71C0	
SW-777		
SW-780		
SW-780C	71A1, 71C0	
SW-7802		
SW-788	71E1 clamp (ø25.4, ø28.6, ø31.8, ø35, ø38.1)	

^		
SBB (C)	CHAIN CASE	Available bracket
	SW-775	71E0
71E0	SW-775S1~S3	7120
SHIMANO	BAFANG	воѕсн



MODEL NUMBER	Available bracket
SW-761	71D3
SW-7714	71A3
SW-7724	71A3
SW-7734	71A3
SW-799	71A1

SBB				
71A0	7100	71E0	71F1	
CHILD BIKE		Available bracket		
SW-792		71A0,71C0		
SW 76001-02				

CHILD BIKE

SW-76001~03	COCC COCM COCI
SW-760S1~S3	- 60SS, 60SM, 60SL
SW-760M1~M3	- 601 S 601 M 601 I
SW-760L1~L3	60LS, 60LM, 60LL

≯ E-	-BIKE (SHIMANG	D)	*	E-BIKE (BAFANC	G)	5	E-BIKE (BOSC	H)
Туре	Chain Case	Bracket	Туре	Chain Case	Bracket	Туре	Chain Case	Bracket
DU-E5000	SW-CG-173A SW-CG-173A1	71K6					SW-CG-173A	71J0
DU-E6100	SW-CG-117	CG-117C		SW-CG-173A SW-CG-173A1	7110		SW-CG-173A1	
	SW-CG-139	71H2-05					SW-CG-173B	71,J1
	SW-CG-173A SW-CG-173A1	71K2				Active Line		1
	SW-CG-173B	71K4		SW-CG-173B	7111	Active Line Plus (Gen3) Performance Line speed (Gen4)	SW-CG-113	71J2
DU-E6001 DU-E6010	SW-CG-139	71H0-03	MM G360.250 M300		7112		SW-7802	71J3
DU-E6050	SW-CG-113	71H0 - 01		SW-CG-113			SW-CG-117	71J4
	SW-780	71H0-02		SW-7802	71 3		SW-CG-173A SW-CG-173A1	71H1-01
	SW-CG-117	71K0					SW-CG-173B	71H1-02
	SW-CG-173A SW-CG-173A1	71K3		SW-CG-117	7114		011 00 1105	7 1111 02
DU-E7000 DU-E8000	SW-CG-173B	71K5					SW-CG-139	71H1-05
	SW-CG-117	71K1	MM G330.250 M400			-	SW-CG-113	71H1-03
EP8	SW-CG-173A SW-CG-173A1	71K3-1	MM G330.250 M410	SW-CG-117	71 4-1		SW-7802	71H1-04

- Finish: Gloss
- Different sizes of front and rear chainguard offer bikers more choices.
- The SW-760 full-chaingurd series provide you suitable sizes as your requirement.



12"	Final item No.: Teeth: R.C. Range:	28T	Final item No. Teeth: R.C. Range:	760S1 28T 215~240mm	Final item No.: Teeth: R.C. Range:	760M1 32~36T 270~295mm	Final item No.: Teeth: R.C. Range:	760L1 32~36T 300~325mm
14"~16"	Final item No.: Teeth: R.C. Range:	28T	Final item No. Teeth: R.C. Range:	760S2 28T 250~275mm	Final item No.: Teeth: R.C. Range:	760M2 32~36T 305~330mm	Final item No.: Teeth: R.C. Range:	760L2 32~36T 335~360mm
18"	Final item No.: Teeth: R.C. Range:	28T	Final item No. Teeth: R.C. Range:	28T	Final item No.: Teeth: R.C. Range:	760M3 32~36T 330~355mm	Final item No.: Teeth: R.C. Range:	: 760L3 32~36T 360~385mm
20"	Final item No.: Teeth: R.C. Range:	32~36T						





of B.B. size ø35mm

or B.C. 1.37"x24T.P.I.

Fit inner chainguard of B.B. size ø43.5mm



PR-111 Chainguard Fork Protector





- Fit inner chainguard of B.B. size ø51.5mm
- Prevent children from touching the rear chain.
- Decrease gap between the forks to the ISO 8098 4.15 safety standard.

SPECIFICATION LIST OF SW-760 SERIES

MODEL	TEETU	INNER DIAMETER OF		SUIT	ABLE INN	ER CHAIN	GUARD N	ODEL NU	MBER	
MODEL	TEETH	CHAIN GUARD	R.C. RANGE	60SS	60SM	60SL	60LS	60LM	60LL	REMARK
SW-760S1			215~240mm							
SW-760S2			250~275mm							
SW-760S3	28T		275~300mm							
SW-76001	281		240~265mm		•					
SW-76002		ø90	275~300mm							
SW-76003			300~325mm							
SW-760L1		Ø90	300~325mm							
SW-760L2			335~360mm							
SW-760L3	32T~36T		360~385mm							
SW-760M1	321-301		270~295mm				•		•	
SW-760M2			305~330mm							
SW-760M3			330~355mm							
SW-760X	32T~36T		390~420mm							

- Material: PC
- Finish: Gloss
- Fit models with crank/chain wheel distance between 6~16mm.



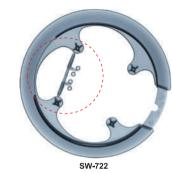






- Material: PC
- Finish: Gloss
- BCD:104mm











- Material: PC
- Finish: Gloss
- Fit models with crank/chain wheel distance between 6~16mm.





























71H0 DU-E6001 / DU-E6010 / DU-E6050

7113 MM G330.250 MM G360.250

Active Line Active Line Plus

71J3

71H1

780 INNER DIAMETER SPEC.

MODEL	MIDDLE HOLE DIAMETER	REMARKS
SW-780	ø120mm	
SW-7801	ø80mm	
SW-7802	ø102mm	
SW-7803	ø112mm	
SW-780C	ø80mm	with colorful pad ring to make the whole bike vivid.

 Material: PC · Finish: Matt (Etched)









for BOSCH Performance Line Speed





DU-E6001 / DU-E6010

71H0

/ DU-E6050

71I3 MM G330.250 Active Line MM G360.250

71J3



MODEL	MIDDLE HOLE DIAMETER
SW-780A	ø120mm
SW-7802A	ø102mm

780 INNER DIAMETER SPEC.

- Material: PC / ABS
- Finish: Gloss
- Designed with an auxiliary reflector for extra safety.



















Chain-stay Clamp



71H0DU-E6001 / DU-E6010 / DU-E6050

- Material: PC
- Finish: Gloss





WITHIN # 38T #





CG-11701 oval-shape cut-out

WITHIN **450~470** €











71K0 71K1 for SHIMANO DU-E60 for SHIMANO E8 STEPS drive unit

7114 MM G360.250 drive unit

71J4 for BAFANG MM G330.250/ for BOSCH MY18 Active Line/

CG-117C DU-E5000 DU-E6100

• Fit 20" rear end with extended mounting hole.

©100 | WITHIN | WITHIN | 439 ≱











DU-E7000






71K6





Performance Line Speed





SW-CG-173A Chain Guard

Material: PC

71K2

Finish: Gloss





7110 MM G330.250







DU-E7000



DU-E5000 / DU-E61



for BOSCH



Performance Line Speed



38T ** WITHIN # 38T ** WITHIN # 513 **



SW-CG-113 Chain Guard

- Material: PC
- Finish: Gloss
- · Color customizable window plate.







DU-E6001 / DU-E6010 MM G330.250 MM G360.250

Active Line Active Line Plus

www.SUNNYWHEEL.com

71K2

DU-E6001 / DU-E6010 / DU-E6050



Material: PC
 Finish: Gloss













SW-CG-133 Chain Guard

 Material: PC Finish: Gloss











INNER DIAMETER SPEC.

MODEL	MIDDLE HOLE DIAMETER
CG-1331	ø80mm
CG-1332	ø102mm
CG-1333	ø112mm
CG-1334	ø120mm



SW-773(7732) Chain Guard

SW-CG-173B Chain Guard

Material: PC

• Finish: Gloss SW-773: Inner ø155mm. SW-7732: Inner ø102mm.





















- Material: PC
- Finish: Gloss
- Innr Diameter Choice: ø130mm / ø170mm / ø190mm / ø212mm.















- Material: PC
- Finish: Gloss
- · Weight: 164g

















- Material: PC
 Finish: Etched









INNER DIAMETER SPEC.

MODEL	MIDDLE HOLE DIAMETER
CG-1331A	ø80mm
CG-1332A	ø102mm
CG-1333A	ø112mm
CG-1334A	ø120mm

SW-CG-153 Chain Guard

- Material: Aluminum
- · Finish: Coated / Anodized















Customizable Service



M333.250 (M410)



SW-772: Inner ø150mm / Max. Crank Fit: 50T. **SW-7724**: Max. Crank Fit: 48T.

















38T ₩ | WITHIN | # 412 ₩

- Material: PC
- Finish: Gloss







Material: PC

• Finish: Gloss









SW-CG-135 Chain Guard

- Material: PC
- Stylish look on BOSCH SYSTEM .







Bracket For CG-135 Material: SUS 304



• Finish: Ano Silver w / sandblast





• Universal strap to fit all sizes/shapes of Down-tubes and Seat-stays.



Universal Down-tube Strap







- Material: Aluminum
- Finish: Ano Matt BK













CF-513

BB Bracket

70C1 ø1/2" (12.7mm) 70C2 ø5/8" (15.8mm) **70C3** ø3/4" (19mm) 70C Seat Stay Clamp 70C4 Ø7/8" (22mm)

SW-CG-151 Chain Guard

- Material: PC / ABS
- Finish: Gloss
- · Stylish look on bike.



Decorative Reflector



Decorative Reflector























Ø 38.1mm

70C3 ø3/4" (19mm) 70C Seat Stay Clamp 70C4 Ø7/8" (22mm)

70C1 ø1/2" (12.7mm) **70C2** Ø5/8" (15.8mm)

- Material: PC
 Stylish look on SHIMANO.
- Finish: Coated Matt BK



Front Chain Guards



Rear Chain Guards





- Material: Aluminum
- Threaded ring to ensure BB clamp is well fixed to BB.
 Avaliable Size: ø35 x 40 x 1.5mm.
- ø35 x 40 x 2.64mm.















 Material: PP • Finish: Gloss

SW-788 Series



Ø 31.8mm





330mm

SW-788
• Fit within 44T.
• Length: 330mm.

SW-788C• Fit within 23~28T. · Length: 335mm.



SW-788D

- Fit within 36~44T.
- Length: 450mm.



SW-788E

- Fit within 32~44T.
 Length: 406mm.

SW-70C Seat-stay Clamp

• Material: PA **70C1**: fit ø1/2" (12.7mm) **70C2**: fit ø5/8" (15.8mm) **70C3**: fit ø3/4" (19mm) **70C4**: fit ø7/8" (22mm)







SW-70G(G1/G2) Universal Seat-stay Strap

 Material: PA **70G1**: ø12.7mm~ø25.4mm **70G2**: ø19mm~ø65mm



Universal Seat-stay Strap



SW-70D(D1/D2/D3) Chain-stay Clamp

 Material: ED Steel
 Fit ø1/2"~7/8" chain stay.
 SW-70D: for single or multi-speed chainguards. SW-70D1: for multi-speed and SHIMANO Megarange freewheel chainguards.

SW-70D2: fit all tubes (ø17~ø23.2mm).

SW-70D3/D3-1~4:Chain stay must have M5 screw hole.







SW-70D3 Series

SW-70D3 Series















SW-AP-115 Spoke Protector

Prevents spokes from getting damaged.



For Threaded Hub



SW-AP-113 Spoke Protector

- · Material: ABS
- · Prevents spokes from getting damaged.
- Not suitable for Campagnolo hubs.







SW-AP-135 Spoke Protector

- · Material: ABS
- Clip-mounted to prevent spokes from getting damaged.
- Not suitable for Campagnolo hubs.



For Spoke Fitting



SW-CE-111 Bicycle Clip-On Chain Cover

- Material: POM Fit 1/2" x 1/8" Single Speed Bike
- Easy clip on chain.
- This Bicycle clip-on chain cover can be installed
- on general type except quick release chain.





Customization Colour Available



Flexible On Chain





L 112 x W 37 x H 183mm. Q ty:120pcs per pack.

STANDARD COLOUR TABLE











SW-DG-115 Dress-guard

- Material: PC / PP (clip)
 Clip to fit 26" / 700C bikes.
- Light-weight with maximized protection.









M ø15.8mm



Packaged Size: L 450 x W 25 x H 210mm.

